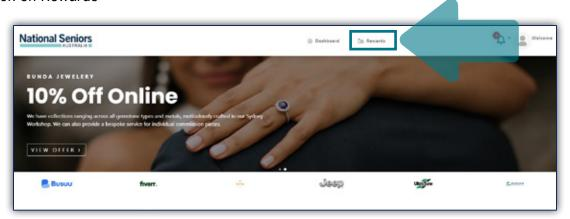
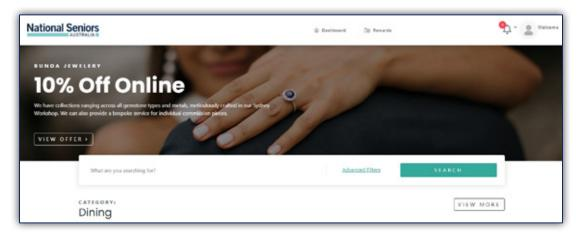
1. Login to the National Seniors Avidity Rewards Platform by clicking on the blue Login with National Seniors button: https://nationalseniors.avidityrewards.com.au/signin/



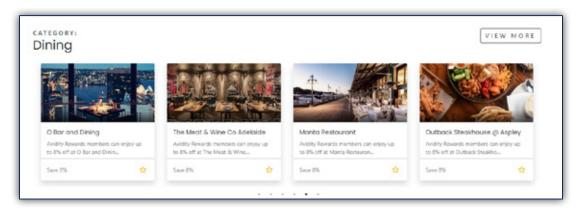
2. Click on Rewards



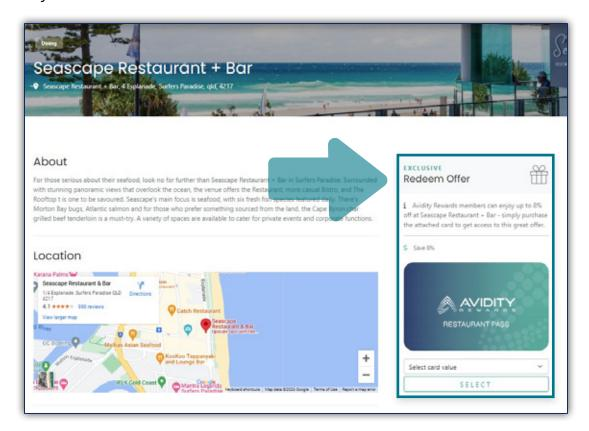
3. Search for the discount you would like to access in the Search bar and then select Search. You can select advanced filters if you would like to search by State, City or Category.



- 4. Select the brand you would like to redeem a discount from. Please note that some brands will provide a discount code which you insert on that brand's website when you are purchasing an item. Others provide a discounted gift card for you to spend in store or online.
- 5. When purchasing a discounted gift card, select the brand you would like to redeem a discount from.

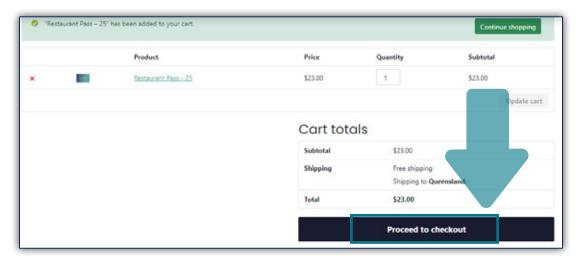


6. Select your card value under the Redeem Offer section.

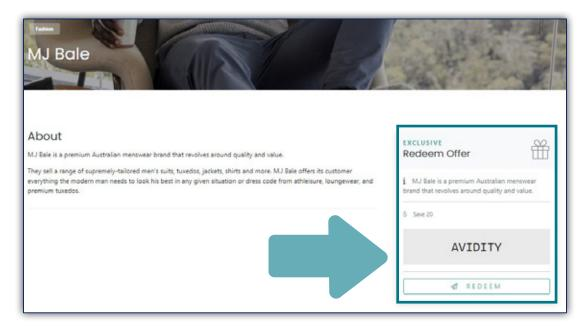


7. The discounted gift card will be added to your cart. You can choose to continue shopping or proceed to the check out.

Please note that restaurant passes are similar to eGift cards.



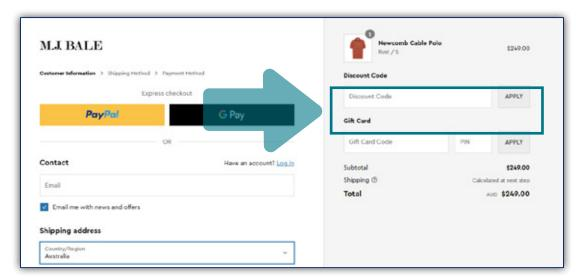
8. When using a promotional code, you will need to redeem on the brand's website in the checkout section. Click redeem under the Redeem Offer section.



- 9. You will be redirected to the brand's website.
- 10. Select the items you would like to purchase.
- 11. Proceed to your shopping card/checkout section and insert the promotional code into the Discount Code section.



12. Once inserted, select Apply to redeem the promotional code.



- 13. If you experience any issues using the Avidity Rewards platform, please contact our friendly Membership Team on 1300 76 50 50 or email membershipmail@nationalseniors.com.au.
- 14. Happy shopping!